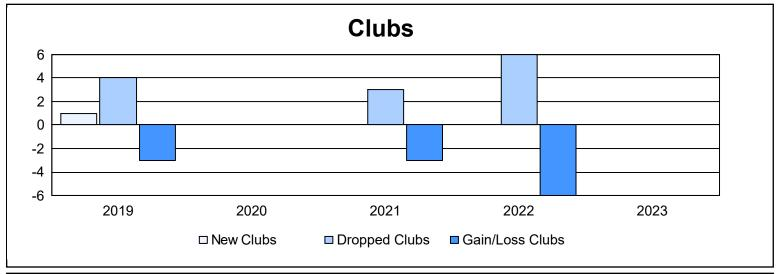
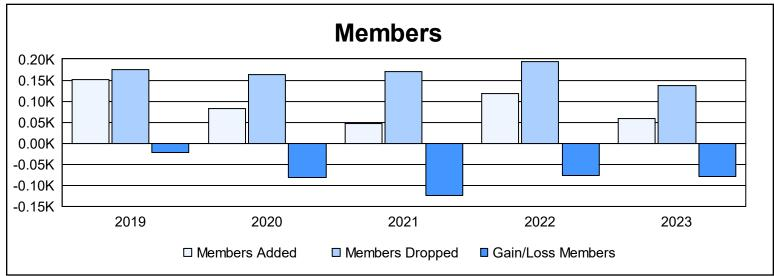
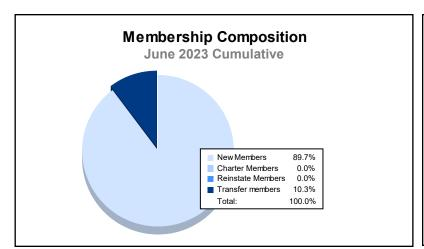
District 31 L

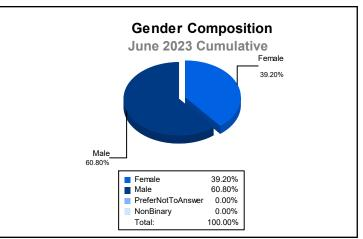
As of June 2023 Cumulative

Year	New Clubs	Dropped Clubs	Gain/ Loss Clubs	New Members	Charter Members	Reinstate Members	Transfer Members	Total Member Added	Total Members Dropped	Gain/ Loss Members
2018-2019	1	4	-3	98	24	14	16	152	174	-22
2019-2020	0	0	0	64	11	3	4	82	163	-81
2020-2021	0	3	-3	33	5	3	5	46	170	-124
2021-2022	0	6	-6	56	1	39	22	118	195	-77
2022-2023	0	0	0	52	0	0	6	58	137	-79
Average	0	3	-2	61	8	12	11	91	168	-77









MBR0065 Page 2 of 2 5/10/2024 0:28:54PM